Production Daily Health Report

Tuesday February 28th, 2017 (10:00 AM EDT)



Notice	Status	Transferred	QC Passed	QC Pending	Held
DHS1605 -Benefit Decision Notice	Passed	Pending	0	958	0
DHS3503-Additional Documentation Required	Passed	Pending	0	350	0

Batches

Executed	Failed		Passed	Held / Not Scheduled*
181	0		181	138
	_		_	
Batch Name	Status		In	npact
Benefit Issuance	Passed			
Mass Update	Passed			
Self Service Portal	Passed			
Reports	Passed			
Support Functions	Passed			
Notices	Passed			
EDM	Passed			

Interfaces

Critical Trading Partner	Transfer Status	QC Status	Impact
MMIS	Passed	Passed	
FIS (EBT)	Passed	Passed	
Child Support	Passed	Passed	
SSA	Passed	Passed	
Bank of America	N/A	N/A	
Santander	N/A	N/A	
Welligent	N/A	N/A	
Carriers & NFP	Passed	Passed	
DCYF	Passed	Passed	

^{*}This includes jobs that are monthly that have not hit their execution date as well as jobs that have known issues.

RIBridges Top Issues Impacting Cases

Tuesday February 28th, 2017 (10:00 AM EDT)

	Current Week		Previous Week
	0	P1 Incidents	0
	0	P2 incidents	1
	944	P3 incidents	1031
1 and D2 Tesus Summary	63	P4 incidents	62

P1 and P2 Issue Summary

Priority Issue Root cause Resolution

System Application Statistics

Below provides the applications that have been submitted into the system from September 12th to February 27th

Start of the Day

1,491

Scanned/Indexed

24,234

Processed*

53,379

Completed**

79,104

Total***

Daily Net Change

14

Scanned/Indexed

261

Processed

300

Completed

575

Total

End of the Day

1,505

Scanned/Indexed

24,495

Processed

53,679

Completed

79,679

Total

7

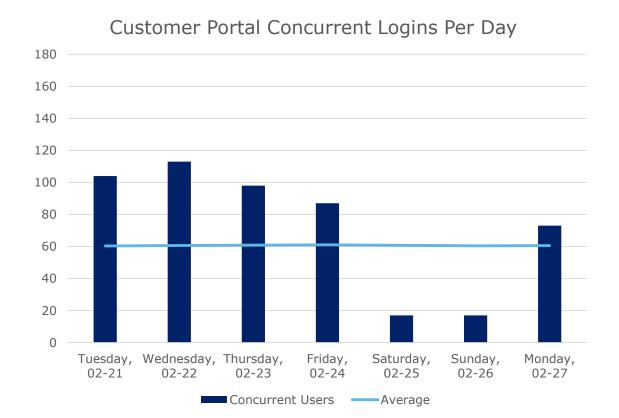
^{*} Processed applications have gone through the application registration process, but eligibility has not been run.

^{**} Completed applications have been processed and have had eligibility run.

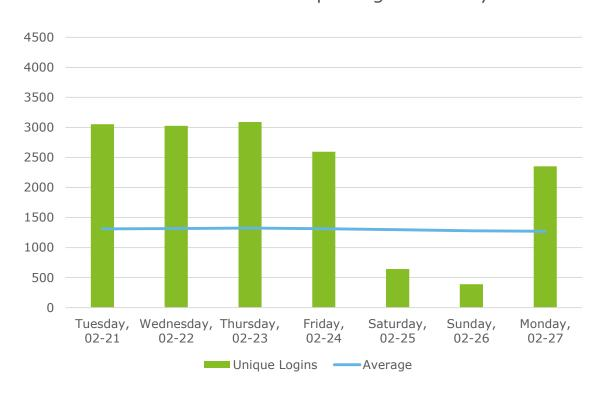
^{***} Total is the total number of applications present in the system

RIBridges Technical Metrics – Customer Portal

Tuesday February 28th, 2017 (10:00 AM EDT)



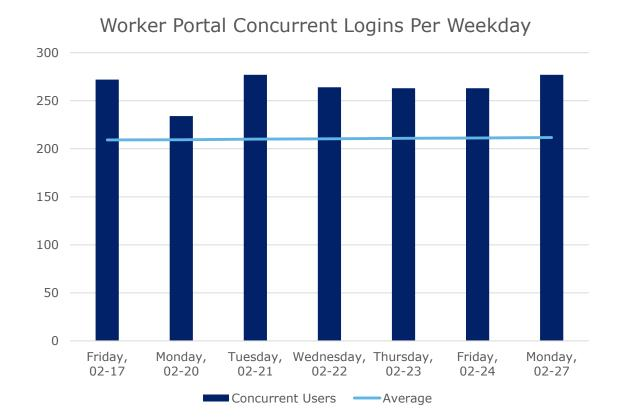
Customer Portal Unique Logins Per Day



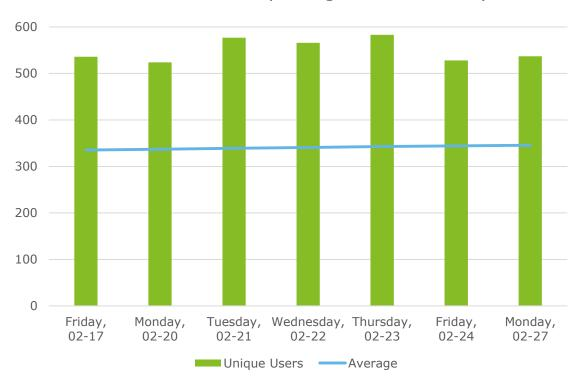
^{*}Concurrent is over five minutes

RIBridges Technical Metrics – Worker Portal

Tuesday February 28th, 2017 (10:00 AM EDT)



Worker Portal Unique Logins Per Weekday



^{*} Concurrent is over five minutes

^{**} Exact number of concurrent logins with no exclusions

^{*} Excludes Deloitte and contractor logins prior to 11/30.

^{**} Deloitte and contractor logins included 11/30 and on

RIBridges Technical Metrics – P2 Incident Report

Tuesday February 28th, 2017 (10:00 AM EDT)





RIBridges Technical Metrics – Agency Priority 3 Incidents (P3 Blockers)

Tuesday February 28th, 2017 (10:00 AM EDT)

Total Priority 3 Blocker* Incidents Open by Day

